Panasonic BUSINESS



CONEX. New devices and apps

- \cdot CONEX provides comfort and control for varying user needs
- \cdot Accessible, flexible and scalable with different controllers and apps
- \cdot Perfectly meeting requirements of modern controls for end user, installer and service
- \cdot With nanoeTM X function, technology with the benefits of hydroxyl radicals












CONEX. New devices and apps











- Intuitive control with stylish design
 - · Simple operation at a glance
 - Clean face with full flat & black LCD display
 - · Compact body, only 86x86 mm

Control comfort with your smartphone

- · Flexible control options with IoT integration
- New Panasonic H&C Control App for daily remote control operation
- Panasonic Comfort Cloud App for remote operation 24/7/365

Easy maintenance with service support app

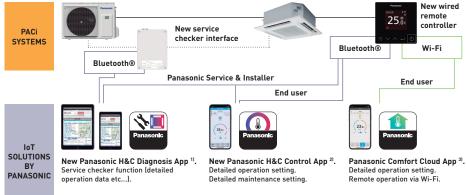
- Quick and easy app set-up for system setting
- Panasonic H&C Diagnosis App enables the user to obtain detailed system operation data
- * The use of apps depends on the remote controller

CONEX with IoT integration



The new wired remote controller series is fully integrated with IoT solutions developed by Panasonic. Detailed operation, maintenance setting and service operation are all possible with smartphone or tablet.






1) A service checker interface is required when this app is used from outdoor location. Wired remote controller (CZ-RTC6BL or CZ-RTC6BLW) is required when this app is used from indoor location. Available from winter 2020, compatible with PZ3 and PZH3 outdoor units. 2) CZ-RTC6BL or CZ-RTC6BLW required. 3C -RTC6BLW required. 3C -RTC6BLW required. 3C -RTC6BLW required.

Flexible control options with IoT integration. 3 different apps for individual usage.

Service and installer

Panasonic H&C Diagnosis App.

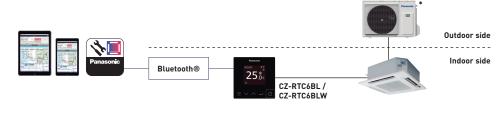
· Tool for diagnosis and troubleshooting



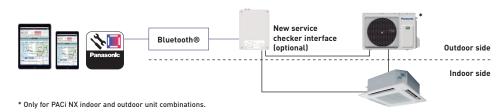
Available functions:

- · AC control
- System view
- Refrigerant circuit view
- · Real-time data
- Indoor unit
- Outdoor unit
- · Refrigerant cycle diagram and graph
- · Data recording
- · History data
- $\cdot \ \mathsf{Error} \ \mathsf{code} \ \mathsf{tables}$

Option 1: indoor side. Service and installer.



Option 2: outdoor side. Panasonic service and installer.



End user, service and installer

Panasonic H&C Control App.

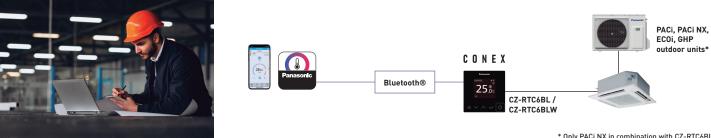
- · Detailed operation setting
- · Detailed maintenance setting



Available functions:

- · ON/OFF, mode, temperature, airflow volume, airflow direction
- · Weekly timer
- · All energy saving functions
- · Alarm display and history
- · Filter sign
- · Auto-address
- · Test run
- · Sensor value monitor
- · Simple setting mode
- · Detailed setting mode
- · Key lock

- · Ventilation fan control
- · Display contrast adjustment
- · Rotation, redundancy
- · Quiet mode
- · nanoeTM X
- · Power consumption
- · Unit naming



* Only PACi NX in combination with CZ-RTC6BLW.

End user

Panasonic Comfort Cloud App.

· Remote operation via Wi-Fi



Available functions:

- · ON/OFF
- · Mode
- · Temperature
- · Airflow volume
- · Airflow direction
- · Weekly timer
- · Temperature setting range limitation
- · Energy monitoring
- · Alarm display
- · nanoe™ X









Model	CZ-RTC6	CZ-RTC6BL	CZ-RTC6BLW	
Wired connection compatible with	PACi, PACi NX, ECOi, GHP	PACi, PACi NX, ECOi, GHP	PACi NX only	
Wireless functions	No wireless capability	Bluetooth®	Bluetooth® + Wi-Fi	
App compatibility				
Panasonic Comfort Cloud App	_	_	✓	
Panasonic H&C Control App	_	✔ PACi, PACi NX, ECOi, GHP	✓ Only PACi NX	
Panasonic H&C Diagnosis App	-	✓ Only PACi NX*	✓ Only PACi NX*	
Outdoor unit settings (remote controller connected to indoor unit)	✓ Only PACi NX*	✓ Only PACi NX*	✔ Only PACi NX*	

 $[\]ensuremath{^{*}}$ When connected to PACi NX indoor and outdoor unit combination.

Function comparison

This shows the functions provided: a) by the remote controllers b) by the apps		Remote controller functionalities		Panasonic H&C Control App	Panasonic Comfort Cloud App	
		28 m	C O N E X 25 %	CONEX	To the state of th	CONEX 25% 25% Panagoria
		CZ-RTC5B	CZ-RTC6	CZ-RTC6BL(W) + app	CZ-CAPWFC1 + app	CZ-RTC6BLW + app
Basic operation	ON/OFF, mode, temperature, airflow volume, airflow direction	~	~	~	~	~
Timer functions	Time display	V	_	V	V	✓
	Easy ON/OFF timer	V	_	✓	_	_
	Weekly program timer	V	_	V	V	✓
Energy saving	Outing function	V	V	V	_	_
	Temperature auto return	V	_	V	_	_
	Temperature setting range limitation	V	_	V	V	V
	OFF reminder	V	_	V	_	_
	Energy saving mode	V	_	V	_	_
	Schedule demand control	V	_	V	_	_
	Energy monitoring	V	_	V	V	V
	Econavi	V	V	V	V	V
Maintenance	System failure information (alarm history)	✓	~	~	_	_
	Alarm display	V	~	✓	~	~
	Service contact registration	V	_	✓	_	_
	Filter sign	V	~	✓	_	_
	Auto-address	V	✓	V	_	_
	Test run	V	V	V	_	_
	Sensor value monitor	V	V	V	_	_
	Simple setting mode	V	V	✓	_	_
	Detailed setting mode	V	✓	'	_	_
Others	Key lock	V	✓	V	_	_
	Ventilation fan control	V	_	V	_	_
	Display contrast adjustment	V	V	✓	_	_
	Rotation	V	_	'	_	_
	Quiet operation mode	V	_	'	_	_
	nanoe™ X	V	V	V	V	V

Panasonic

To find out how Panasonic cares for you, log on to www.Panasonic.co.uk/aircon 01344 85 3182 uk-aircon@eu.panasonic.co.uk

Heating & Cooling Solutions

Panasonic Appliances Air Conditioning Europe (PAPAEU)
Panasonic UK, a branch of Panasonic Marketing Europe GmbH
Maxis 2, Western Road, Bracknell, Berkshire, RG12 1RT, UK

heating & cooling solutions

